How to submit your FINAL assignment

You must be logged on to Moodle and be using a PC. **Tablets and mobile devices are not currently supported by Turnitin.**

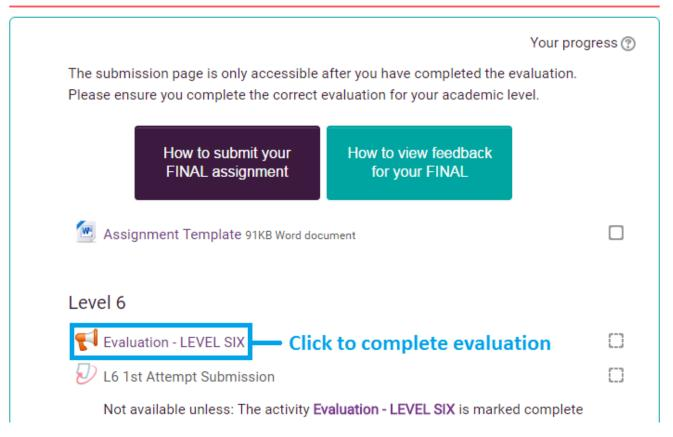
1 Click on the **Evaluation relevant to your level of study**. Once completed, this will open the submission page.

If you are enrolled onto a module that has multiple levels of study, you must ensure that you click on the correct Evaluation for your level of study, i.e. if you are submitting your assignment at:

- Level 6, you should select EVALUATION LEVEL SIX
- Level 7, you should select EVALUATION LEVEL SEVEN

Failure to complete the correct Evaluation for your level of study will prevent unlocking your correct submission page.

Final Assignment Submission



Evaluation - LEVEL SIXQ

Your feedback is invaluable in helping us to improve our courses and should take less than 10 minutes of your time.

To complete the on-line evaluation form, click 'Answer Questions' to start. Click on 'Next page' to move through the form.

Once you have completed the evaluation press the 'Submit' button at the bottom of the page. Once you have completed this survey you will see that the Turnitin assignment submission icon is revealed. You can now submit your assignment.

Please note that your responses to this survey are anonymous.

The feedback you provide may be used as marketing material.

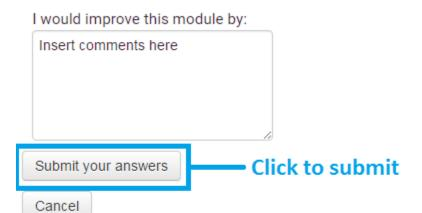
Thank you.

3

Answer the questions... Click to begin evaluation

Complete the evaluation questions and then click on **Submit your answers**.

This should unlock the submissions page. Then click on **Continue**.



Evaluation - LEVEL SIX

Thank you for completing this evaluation. Your feedback is essential in helping us to improve our courses.

You may now proceed to submit your assignment.

The Royal Marsden School



Level 6



5	Click on the cloud icon to submit your assignment.										
Part 1											
Title			Start Date	ſ	Due Date	Post Date		Marks Available	Export		
🗢 L6 I	Essay Plan Submission	- Part 1 🥒	13 Sep 2021 - 09	00 💉	19 Oct 2021 - 16:00 🖋	13 Sep 202	1 - 09:00 🖋	100 🖋			\checkmark
Summary: This is where you can upload your ESSAY PLAN for the module leader to view, please do this no later than 18/10/2021 by 4pm. Essay Plans should be submitted at the earliest opportunity. Work submitted later than the above date without prior arrangement will not be read. **Please email your module leader once you have submitted your essay plan, stating which module you have submitted for** Show 10 v Entries Download v Search: CRefresh Submissions VIII Messages Inbox (1)											
SHOWING	1 TO 10 OF 33 ENTRIES.								Previous 1 2	34	Next
	First Name / Last	Name 🔶	Submission Title	$\stackrel{\wedge}{=}$	Turnitin Paper ID 🍦	Submitted \Rightarrow	Similarity 👙	Grade	\$		
								ø	- 6 -		
C											
6	Submiss	sion pag	e instructior	15.							

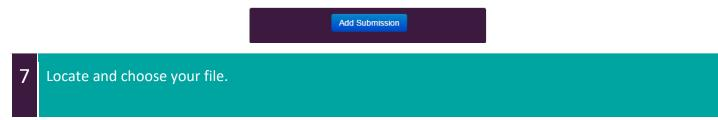
- On the field next to **Submission Title**, please insert your **student number**.
- Then either drag and drop your assignment to the box with an arrow or click on add.
 - If you have chosen to click **add**, go to step 7.
 - If you chose drag and drop, skip to step 8.

Summary	My Submissions			

		[Submitted to Turnitin? Click here to retrieve.]
Submission Title* 🕐	5294	-Your student number goes here
File to Submit ③		Maximum size for new files: 20MB, maximum attachments: 1
	C.	
Click "add" to locate	🕨 🚞 Files	
your assignment 🦯 👘	1	I
or		
drag and drop your		You can drag and drop files here to add them.
assignment here		
	By submitting this as	signment:
	 I confirm that I have 	ve retained a copy of this assignment;

No submissions have been made

- I certify that it is my own original work. Any material taken from other sources has been referenced with the authors' name in all cases;
- I certify that I have not breached client/patient confidentiality in this submission and that pseudonyms have been used where appropriate. This includes names of healthcare professionals, locations, Trusts, work places etc. Consent to use information in this assignment has been obtained where appropriate.
- I confirm that I give consent for my work to be submitted electronically through the Turnitin database, and for my work to be held on the database for checking against the work of future students.



- Click Choose file
- Navigate to where your assignment is kept, select it and then click on **Open**. This will select your file.

Please note that this is showing Chrome web browser on Windows 7, displays on other web browsers and/or operating systems will vary.

File picker						
n Recent files						
🏝 Upload a file						
Private files	Attachment Save as Author Choose license	Choose file No file chosen Atiqul Hussain All rights reserved				
		Upload this file				

📀 Open	·	-	×
Co Libraries	Documents > Assignments	🕶 🍫 Search Assig	gnments 👂
Organize 🔻 New folder	r		:= - 1 🔞
🔆 Favorites	Documents library Assignments	Arrar	nge by: Folder 🔻
🕞 Libraries	Name	Date modified	Туре
🖳 Computer	🖷 My Assignment	28/06/2016 13:19	Microsoft Word D
🗣 Network			
File na	My Assignment	✓ All Files	'
	ing asignment	Open	Cancel

8 Click on Add subm	ission to submit your FINAL assignment.		
Summary My Submissions			
	No submissions have been made [Submitted to Turnitin? Click here to retrieve.]		
Submission Title* 🕐	5294		
File to Submit @	Maximum size for new files: 20MB, maximum attachments: 1		
	Files		
Ensure	My Assignment has been loaded		
declaration \longrightarrow			
is ticked By submitting this assignment:			
	 I confirm that I have retained a copy of this assignment; I certify that it is my own original work. Any material taken from other sources has been referenced with the authors' name in all cases; I certify that I have not breached client/patient confidentiality in this submission and that pseudonyms have been used where appropriate. This includes names of healthcare professionals, locations, Trusts, work places etc. Consent to use information in this assignment has been obtained where appropriate. I confirm that I give consent for my work to be submitted electronically through the Turnitin database, and for my work to be held on the database for checking against the work of future students. 		
Clic	k to submit — Add Submission		

And that's it! You should receive an automated email from Turnitin receipting your submission.

You can resubmit your assignment multiple times up until the submission deadline. If you have submitted your assignment already, just re-click the cloud icon again and follow the same instructions above in Step 5 to override your current assignment. Please note that the resubmitted file will overwrite the previous submitted file and your similarity score can rise.